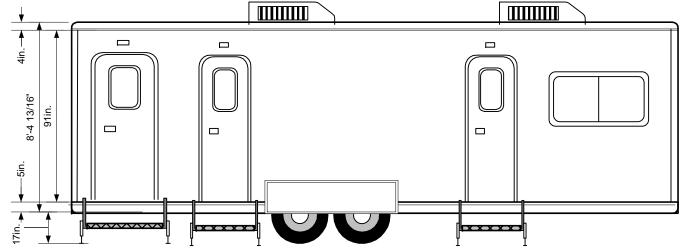
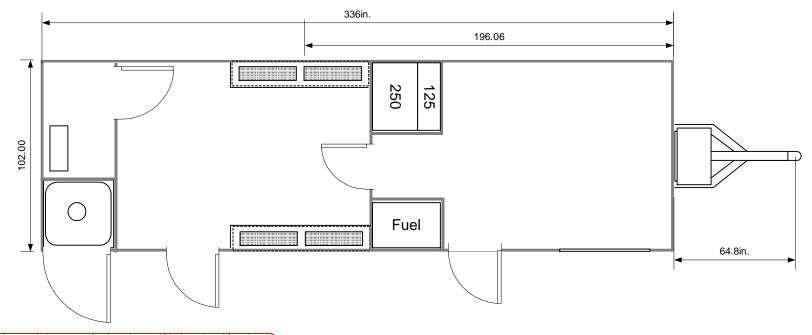
Advanced Performance 28 1SS Cooler Office





All metal and composite construction
3 step landings & 4 leveling jacks
2 7000 pound axles with electric brakess
Air Conditioned 30,000 BTU heat 11000
(1) 240 v @ 50 amp AC power required
375 gallon water tank capacity
250 gallon fuel storage
LED 50,000 hour burn lighting
Radiused skylight doors and auto closers
2 cooling benches over tires
1 ANSI Drench shower & eyewash
Gould Stainless Steel pump
Constantly stirred temperature controlled
water tanks
Generator platform & 2' x 4' window

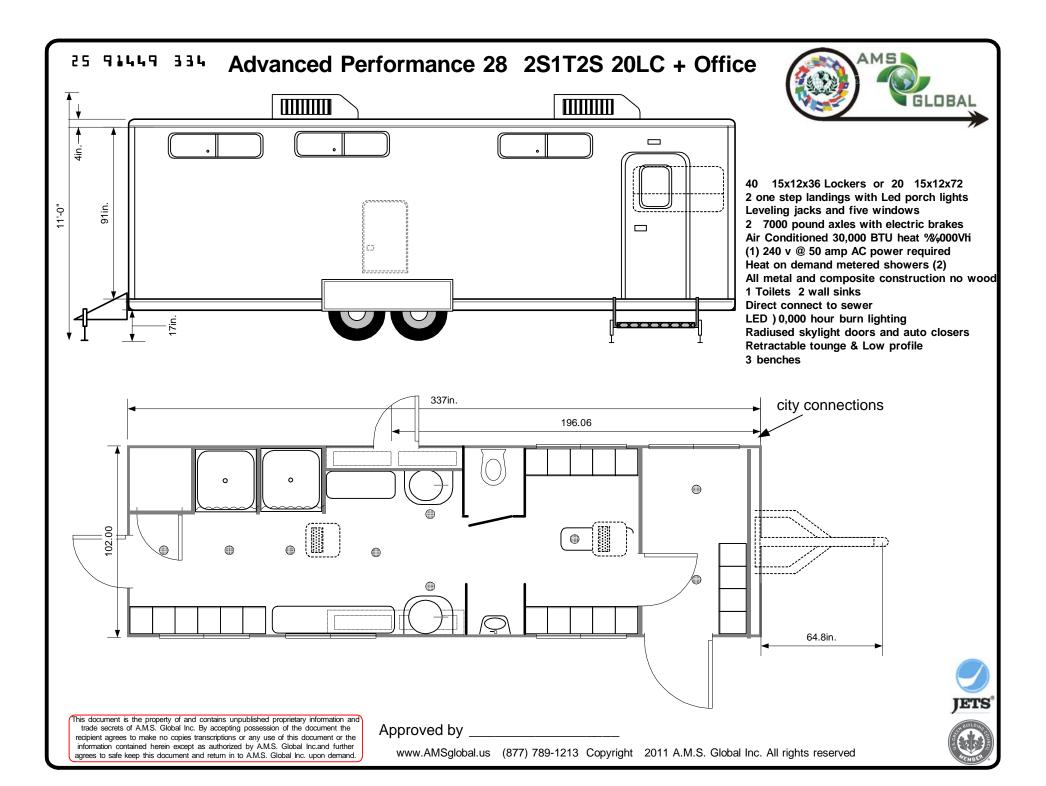




This document is the property of and contains unpublished proprietary information and trade secrets of A.M.S. Global Inc. By accepting possession of the document the recipient agrees to make no copies transcriptions or any use of this document or the information contained herein except as authorized by A.M.S. Global Inc. and further agrees to safe keep this document and return in to A.M.S. Global Inc. upon demand

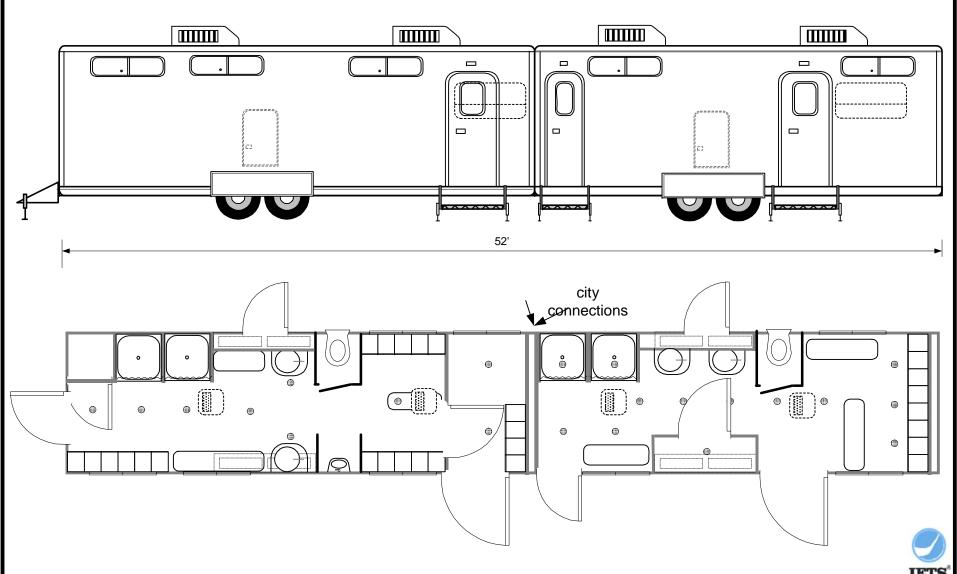
Approved by _____





Advanced Performance 28 2S1T2S 20LC + Office Advanced Performance 24 2S1T2S 16LC

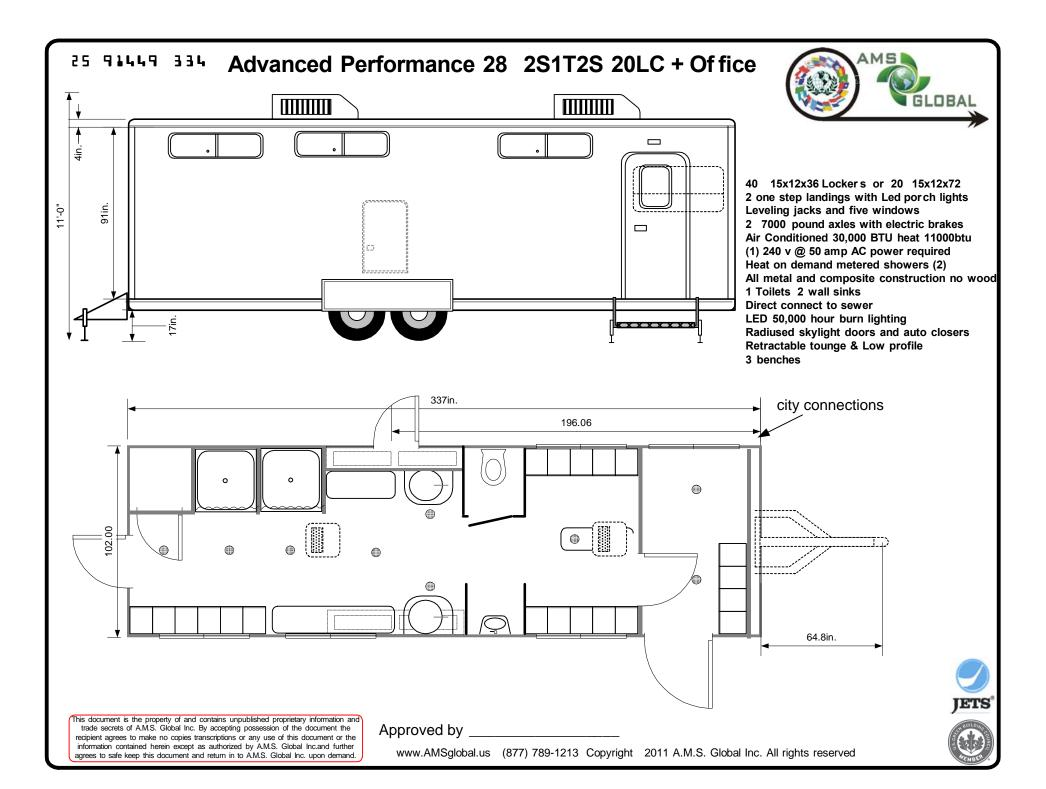


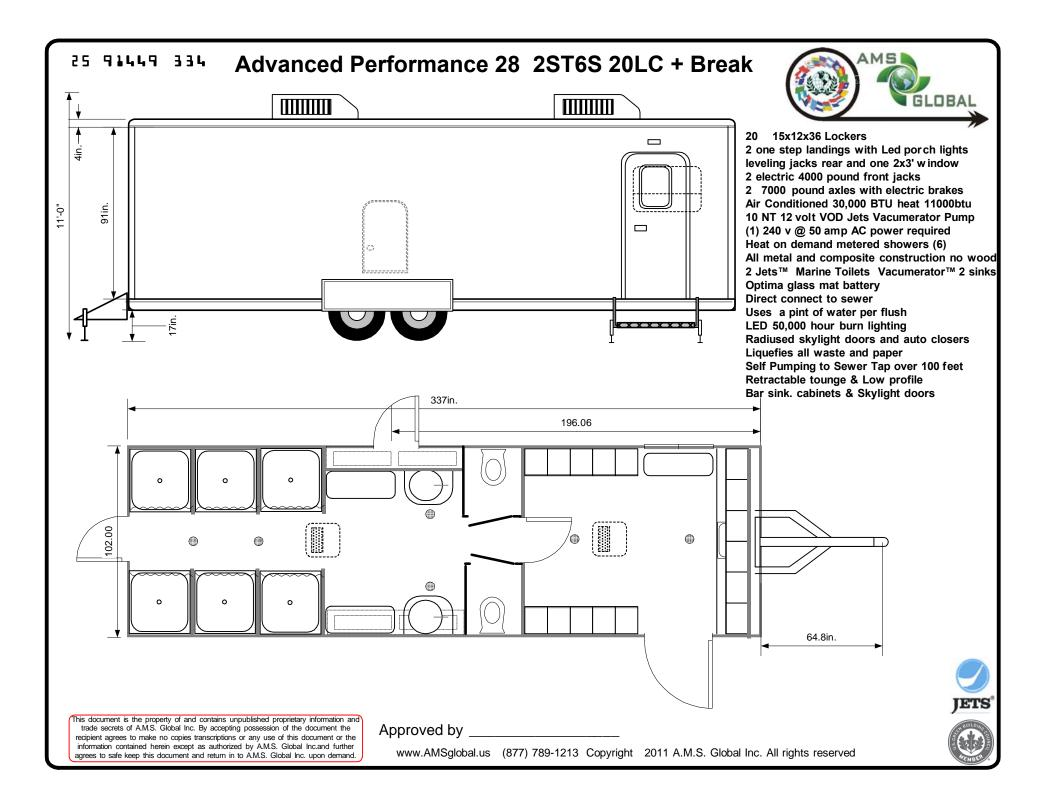


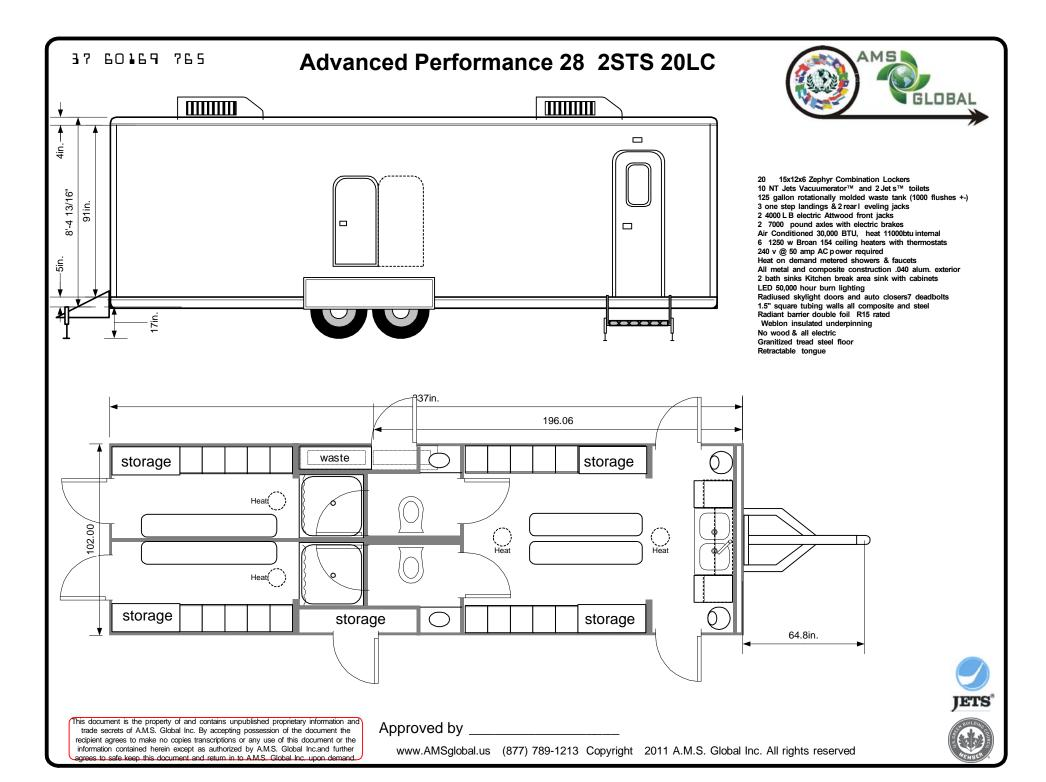
This document is the property of and contains unpublished proprietary information and trade secrets of A.M.S. Global Inc. By accepting possession of the document the recipient agrees to make no copies transcriptions or any use of this document or the information contained herein except as authorized by A.M.S. Global Inc.and further agrees to safe keep this document and return in to A.M.S. Global Inc. upon demand.

Approved by _____



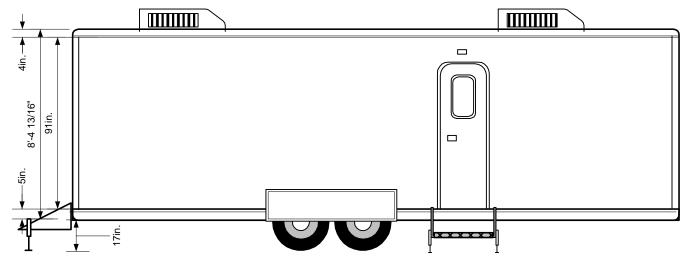






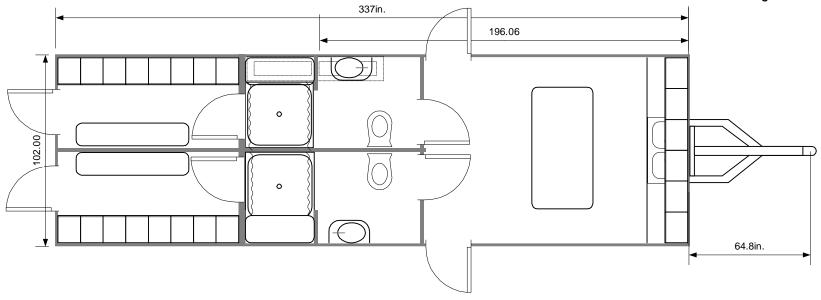
45 36989 895

Advanced Performance 28 2STS 32LC + Break





- 32 15x12x48 Lockers 3 one step landings leveling jacks
- 2 6000 pound axles with electric brakess Air Conditioned 30.000 BTU heat 11000 1MB 12 volt CVS Jets Vacumerator Pump (1) 240 v @ 50 amp AC power required Heat on demand metered showers & faucets All metal and composite construction 2 Jets Marine Vacumerator Toilets 2 wall sinks Optima glass mat battery Direct connect to sewer Uses a pint of water per flush LED 50,000 hour burn lighting Radiused skylight doors and auto closers Liquefies all waste and paper **Self Pumping to Sewer Tap** over 100 feet w/10' head Retractable tounge Kitchen sink & cabinets






This document is the property of and contains unpublished proprietary information and trade secrets of A.M.S. Global Inc. By accepting possession of the document the recipient agrees to make no copies transcriptions or any use of this document or the information contained herein except as authorized by A.M.S. Global Inc.and further agrees to safe keep this document and return in to A.M.S. Global Inc. upon demand.

Approved by _____



45 36989 895

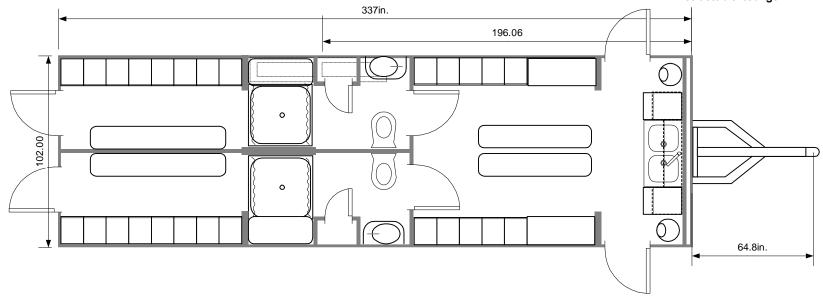
Advanced Performance 28 2STS 52LC





52 15x12x48 Lockers 3 one step landings leveling jacks

2 7000 pound axles with electric brakess Air Conditioned 30.000 BTU heat 11000 10MB 12 volt CVS Jets Vacumerator Pump (1) 240 v @ 50 amp AC power required Heat on demand metered showers & faucets All metal and composite construction 2 Jets Marine Vacumerator Toilets 2 wall sinks Optima glass mat battery Direct connect to sewer Uses a pint of water per flush LED 50,000 hour burn lighting Radiused skylight doors and auto closers Liquefies all waste and paper **Self Pumping to Sewer Tap** over 100 feet w/10' head Retractable tounge





This document is the property of and contains unpublished proprietary information and trade secrets of A.M.S. Global Inc. By accepting possession of the document the recipient agrees to make no copies transcriptions or any use of this document or the information contained herein except as authorized by A.M.S. Global Inc. and further agrees to safe keep this document and return in to A.M.S. Global Inc. upon demand.

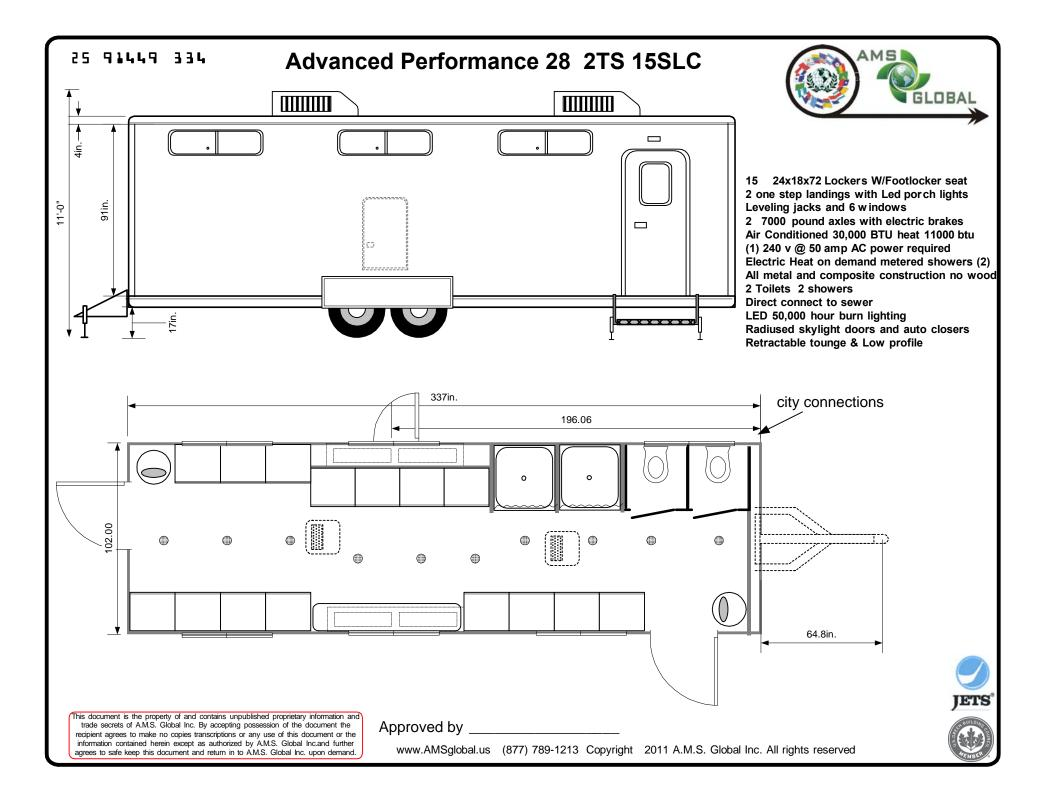
Approved by _____



45 36989 895 **Advanced Performance 28 2STS 64LC** 64 15x12x48 Lockers 3 one step landings leveling jacks 2 6000 pound axles with electric brakess 8'-4 13/16" Air Conditioned 30.000 BTU heat 11000 1MB 12 volt CVS Jets Vacumerator Pump (1) 240 v @ 50 amp AC power required Heat on demand metered showers & faucets All metal and composite construction 5in. 2 Jets Marine Vacumerator Toilets 2 wall sinks Optima glass mat battery Direct connect to sewer Uses a pint of water per flush LED 50,000 hour burn lighting Radiused skylight doors and auto closers Liquefies all waste and paper **Self Pumping to Sewer Tap** over 100 feet w/10' head Retractable tounge 337in. 196.06 102.00 0 64.8in. This document is the property of and contains unpublished proprietary information and Approved by _

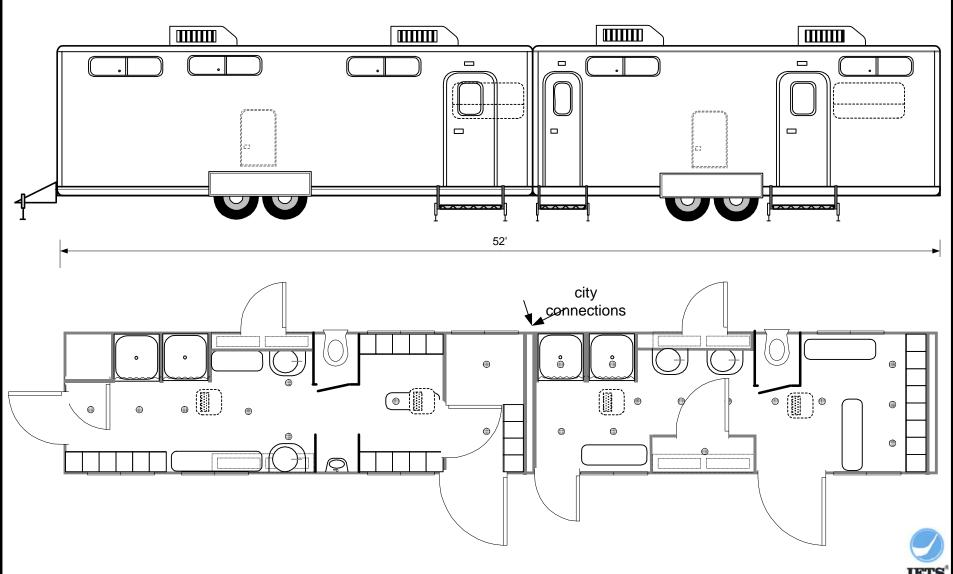
www.AMSglobal.us (877) 789-1213 Copyright 2011 A.M.S. Global Inc. All rights reserved

trade secrets of A.M.S. Global Inc. By accepting possession of the document the recipient agrees to make no copies transcriptions or any use of this document or the information contained herein except as authorized by A.M.S. Global Inc. and further agrees to safe keep this document and return in to A.M.S. Global Inc. upon demand.



Advanced Performance 28 2S1T2S 20LC + Office Advanced Performance 24 2S1T2S 16LC

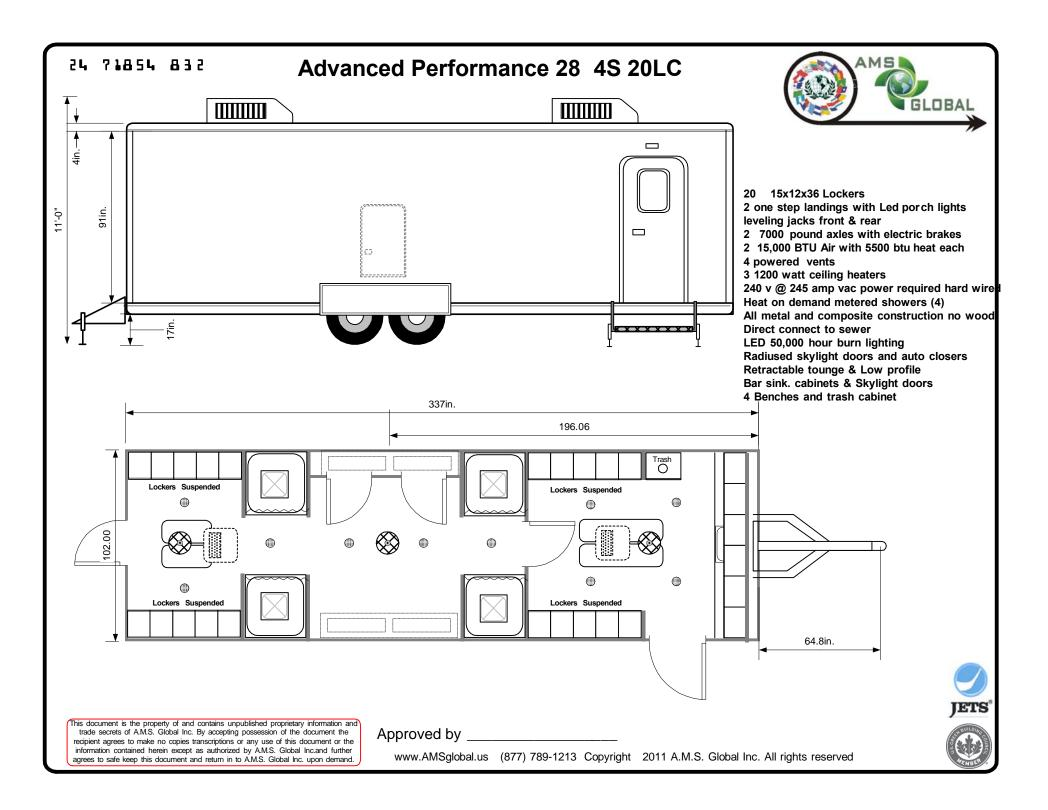




This document is the property of and contains unpublished proprietary information and trade secrets of A.M.S. Global Inc. By accepting possession of the document the recipient agrees to make no copies transcriptions or any use of this document or the information contained herein except as authorized by A.M.S. Global Inc. and further agrees to safe keep this document and return in to A.M.S. Global Inc. upon demand.


Approved by _____





45 36989 895

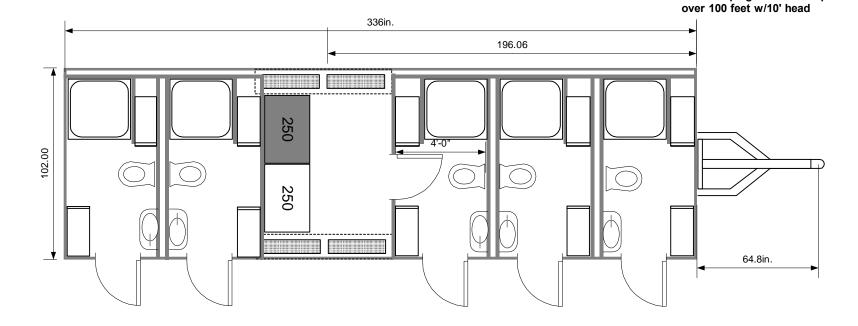
Advanced Performance 28 5STS 20LC





20 24x12x48 Lockers 5 one step landings 2 Remote controlled leveling jacks 16,000 lb 2 7000 pound axles with electric brakess Air Conditioned 30,000 BTU heat 11000 1MB 12 volt CVS Jets Vacumerator Pump (1) 240 v @ 50 amp AC power required Heat on demand metered showers & faucets All metal and composite construction 5 Jets™ Marine Toilets & Vacumerator™ 5 sink 2 Optima glass mat batteries 250 gallon waste tank capacity +- 2000 flushes 250 gallon fresh water storage Uses less than a quart per flush LED 50,000 hour burn lighting Radiused skylight doors and auto closers Liquefies all waste and paper

Self Pumping to Sewer Tap





This document is the property of and contains unpublished proprietary information and trade secrets of A.M.S. Global Inc. By accepting possession of the document the recipient agrees to make no copies transcriptions or any use of this document or the information contained herein except as authorized by A.M.S. Global Inc.and further agrees to safe keep this document and return in to A.M.S. Global Inc. upon demand.

Approved by _____



